



# **ENVIRONMENTAL PRODUCT DECLARATION**

IN ACCORDANCE WITH EN 15804+A2 & ISO 14025 / ISO 21930



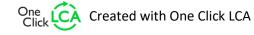
# **KATEPAL TUPLA FR**

Katepal Oy



### EPD HUB, HUB-0640

Publishing date 18 August 2023, last updated on 18 August 2023, valid until 18 August 2028







## **GENERAL INFORMATION**

#### MANUFACTURER

| Manufacturer    | Katepal Oy                      |
|-----------------|---------------------------------|
| Address         | Katepalintie 15, 37500 Lempäälä |
| Contact details | myynti@katepal.fi               |
| Website         | www.katepal.fi/en/              |

## **EPD STANDARDS, SCOPE, AND VERIFICATION**

| Program operator   | EPD Hub, hub@epdhub.com  |
|--------------------|--|
| Reference standard | EN 15804+A2:2019 and ISO 14025   |
| PCR                | EPD Hub Core PCR version 1.0, 1 Feb 2022   |
| Sector             | Construction product   |
| Category of EPD    | Sister EPD to HUB-0215   |
| Scope of the EPD   | Cradle to gate with options, A4-A5, and modules C1-C4, D   |
| EPD author         | Miia Kuhlman   |
| EPD verification   | Independent verification of this EPD and data, according to ISO 14025:  ☐ Internal certification ☑ External verification |
| EPD verifier       | Haiha Nguyen, as an authorized verifier acting for EPD Hub Limited   |

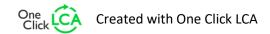
The manufacturer has the sole ownership, liability, and responsibility for the EPD. EPDs within the same product category but from different programs may not be comparable. EPDs of construction products may not be comparable if they do not comply with EN 15804 and if they are not compared in a building context.

### **PRODUCT**

| Product name                      | Katepal Tupla FR                   |
|-----------------------------------|------------------------------------|
| Additional labels                 | Katepal DUBBEL FR,<br>Topp Tornado |
| Product reference                 | -                                  |
| Place of production               | Lempäälä, Finland                  |
| Period for data                   | 2020                               |
| Averaging in EPD                  | No averaging                       |
| Variation in GWP-fossil for A1-A3 | -                                  |

#### **ENVIRONMENTAL DATA SUMMARY**

| Declared unit                          | 1 m <sup>2</sup> of installed Tupla FR roof |
|--|---|
| Declared unit mass                     | 5.5 kg                                      |
| GWP-fossil, A1-A3 (kgCO₂e)             | 4,13E0                                      |
| GWP-total, A1-A3 (kgCO <sub>2</sub> e) | 3,94E0                                      |
| Secondary material, inputs (%)         | 0.441                                       |
| Secondary material, outputs (%)        | 100.0                                       |
| Total energy use, A1-A3 (kWh)          | 37.9  |
| Total water use, A1-A3 (m3e)           | 0.0242                                      |







## PRODUCT AND MANUFACTURER

#### **ABOUT THE MANUFACTURER**

Katepal Oy is a Finnish family-owned company with a history dating back to year 1949. Main product categories are bitumen membranes, bitumen shingles and liquid applied bitumen products. Additional information available at www.katepal.fi/en/

#### PRODUCT DESCRIPTION

Katepal Tupla FR is a bitumen membrane for roof waterproofing. It is used as a top sheet for one- and two-layer applications for all kinds or roofs and buildings. The product is installed by fully torching with 12 cm overlapping of the product.

Katepal Tupla FR is made of SBS- modified bitumen and reinforced with a polyester non-woven. Upper surface of the product is covered with mineral granules or slate excluding the torch on edge. Bottom surface is covered with torch-on bitumen and thermofusible film.

Bitumen waterproofing membranes provide a good and durable protection against water penetration. Technical service life of a single layer waterproofing system is 40 years. Technical service life is based on the studies and lifetime evaluations for SBS-modified bitumen membranes conducted by Finnish Roofing Association. The evaluations are based on visual inspection on the roofs, discussions with the owners of the buildings and also laboratory tests made for specimens taken from the roofs. These evaluations have been implemented as group studies among different materials from different manufacturers. Katepal products have been investigated in these group studies performed in Finland for a long time, the first studies performed in 1988. The Finnish Roofing Association consists of roof material manufacturers and roof contractors operating in Finland.

Further information can be found at www.katepal.fi/en/

#### PRODUCT RAW MATERIAL MAIN COMPOSITION

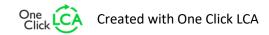
| Raw material category | Amount, mass- % | Material origin |
|-----------------------|-----------------|-----------------|
| Metals                | -               |                 |
| Minerals              | 40-55           | EU              |
| Fossil materials      | 40-55           | EU              |
| Bio-based materials   | -               |                 |

#### **BIOGENIC CARBON CONTENT**

Product's biogenic carbon content at the factory gate

Biogenic carbon content in product, kg C 0

Biogenic carbon content in packaging, kg C 0.0938







#### **FUNCTIONAL UNIT AND SERVICE LIFE**

| Declared unit          | 1 m <sup>2</sup> of installed<br>Tupla FR roof |
|------------------------|--|
| Mass per declared unit | 5.5 kg   |
| Functional unit        | N/A  |
| Reference service life | N/A  |

### **SUBSTANCES, REACH - VERY HIGH CONCERN**

The product does not contain any REACH SVHC substances in amounts greater than 0,1% (1000 ppm).

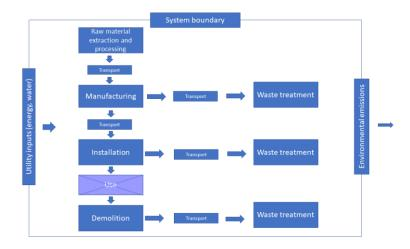
## PRODUCT LIFE-CYCLE

#### SYSTEM BOUNDARY

This EPD covers the life-cycle modules listed in the following table.

|               | roduo<br>stage |               |           | ssembly Use stage En |     |             |        |             |               |                        | Use stage             |                  |           |                  |          |       |          |           |  |
|---------------|----------------|---------------|-----------|----------------------|-----|-------------|--------|-------------|---------------|------------------------|-----------------------|------------------|-----------|------------------|----------|-------|----------|-----------|--|
| <b>A1</b>     | A2             | А3            | A4        | A5                   | B1  | B2          | В3     | B4          | B5            | В6                     | В7                    | C1               | C2        | C3               | C4       |       | D        |           |  |
| х             | х              | х             | х         | х                    | MND | MND         | MND    | MND         | MND           | MND                    | MND                   | x x              |           | хх               |          | х     |          |           |  |
| Raw materials | Transport      | Manufacturing | Transport | Assembly             | Use | Maintenance | Repair | Replacement | Refurbishment | Operational energy use | Operational water use | Deconstr./demol. | Transport | Waste processing | Disposal | Reuse | Recovery | Recycling |  |

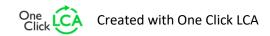
Modules not declared = MND. Modules not relevant = MNR.



### **MANUFACTURING AND PACKAGING (A1-A3)**

The environmental impacts considered for the product stage cover the manufacturing of raw materials used in the production as well as packaging materials and other ancillary materials. Also, fuels used by machines, and handling of waste formed in the production processes at the manufacturing facilities are included in this stage. The study also considers the material losses occurring during the manufacturing processes as well as losses during electricity transmission.

Manufacturing waste and material loss generated during manufacturing are considered in module A3. Manufacturing waste includes packaging of the raw material and the produced membrane classified as waste. Manufacturing loss includes raw material loss during manufacturing. All of the waste membranes are sent to nearest recycling facility to be crushed as asphalt raw material. Waste plastic, cardboard and paper are sent to recycling, whereas waste bitumen binder, waste polyester and wood are







sent to energy recovery. Inert mineral waste is re-used in groundwork or site formation. The evaporation of cooling water is considered as a direct emission to air.

The bitumen is generally delivered as hot from the petroleum refinery to the manufacturing site, where it's heated further for the processing. The manufacturing is done by heating the raw materials (bitumen and copolymers) to a specific temperature and mixing them. The polyester nonwoven acting as a reinforcing structure is impregnated and coated with this bitumen mix. The resulting sheet is then faced with mineral granules and protective film. After cooling the product is cut to the right length, rolled and placed on a wooden pallet. The pallet is wrapped with PE shrink hood for storage and transportation.

### TRANSPORT AND INSTALLATION (A4-A5)

Transportation impacts occurred from final products delivery to construction site (A4) cover fuel direct exhaust emissions, environmental impacts of fuel production, as well as related infrastructure emissions.

Environmental impacts from installation into the building (A5) include the product installation losses, emissions of energy use in installation and generation of waste at the construction site.

Freight mode and distances for transportation from production site to the construction site has been approached by most probable scenario based on the annual sales volume of the product. The most probable scenario for transportation distance is 1100 km and for transportation method lorry and ferry. Vehicle capacity utilization volume factor is assumed to be 100 % which means full load. In reality, it may vary but as role of transportation emissions in total results is small, the variety in load is assumed to be negligible. Empty returns are not taken into account as it is assumed that return trip is used by the transportation company to serve the needs of

other clients. Transportation does not cause losses as product are packaged properly. Also, volume capacity utilization factor is assumed to be 100 % for the nested packaged products.

Installation of the product is done by torching and possibly with mechanical fasteners. The amount and type of mechanical fasteners vary a lot depending on the installation under structure and wind load calculations for the construction site, so mechanical fasteners are excluded from the calculation. The use of propane torching gas is included in the calculation. The production of the extra 0,12 m2 of product needed for overlapping in installation is already accounted for in manufacturing and packaging (A1-A3), thus the declared unit is 1 m2 of installed Katepal Tupla FR roof. Assumptions have been made for the amount of propane gas needed for the torching and for the waste generation during installation; the installation loss is assumed to be low, 0,5%. 70% of the installation loss at the construction site is assumed to go to recycling, and 30% to incineration.

## PRODUCT USE AND MAINTENANCE (B1-B7)

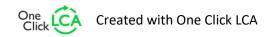
This EPD does not cover the use phase.

Air, soil, and water impacts during the use phase have not been studied.

## PRODUCT END OF LIFE (C1-C4, D)

At the end of life Katepal Tupla FR bitumen membrane can be 100% recycled, however the end-of-life scenario for bitumen membrane in this study is assumed to be 70% recycling and 30% incineration. Recycled bitumen membranes can be used as direct replacement for virgin bitumen in road construction asphalt. When the waste bitumen membranes are incinerated, energy is assumed to be recovered as electricity and heat. At the end-of-life, in the demolition phase 100% of the waste is assumed

At the end-of-life, in the demolition phase 100% of the waste is assumed to be collected as separate construction waste. The consumption of energy







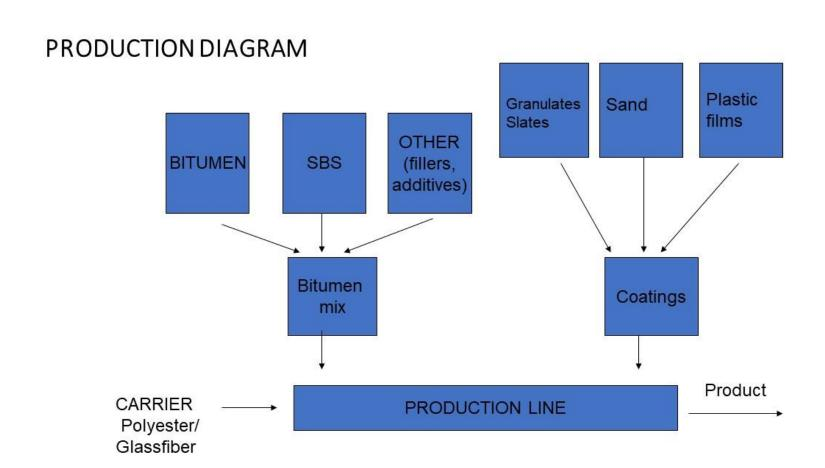
and natural resources is negligible for disassembling of the end-of-life product, as demolition of bitumen membrane roofing is assumed to be done either manually or with a powered cutter. The impacts of demolition are assumed zero (C1). The bitumen roofing is delivered to the nearest waste treatment plant. It is estimated that there is no mass loss during the use of the product, therefore, the end-of-life product is assumed to have the same weight as the declared product. Transportation distance to the closest waste treatment plant is estimated as 50 km and the transportation method is lorry which is the most common (C2). At the waste treatment plant, waste that can be reused, recycled or recovered for energy is separated and diverted for further use. Impacts from pre-processing needed before sending the material to recycling are considered in C3.

Net impacts due to the recycling and incineration of the bitumen membrane are considered in module D. Impacts of crushing of the bitumen membrane prior to use as a recycled raw material, as well as the incineration are taken into account as burdens. The replacement of the virgin bitumen in road construction is considered as a benefit. Also the energy recovered from incineration is considered as a benefit in module D.





## **MANUFACTURING PROCESS**







## LIFE-CYCLE ASSESSMENT

#### **CUT-OFF CRITERIA**

The study does not exclude any modules or processes which are stated mandatory in the reference standard and the applied PCR. The study does not exclude any hazardous materials or substances. The study includes all major raw material and energy consumption. All inputs and outputs of the unit processes, for which data is available for, are included in the calculation. There is no neglected unit process more than 1% of total mass or energy flows. The module specific total neglected input and output flows also do not exceed 5% of energy usage or mass.

### **ALLOCATION, ESTIMATES AND ASSUMPTIONS**

Allocation is required if some material, energy, and waste data cannot be measured separately for the product under investigation. All allocations are done as per the reference standards and the applied PCR. In this study, allocation has been done in the following ways:

| Data type                      | Allocation                  |
|--------------------------------|-----------------------------|
| Raw materials                  | No allocation               |
| Packaging materials            | No allocation               |
| Ancillary materials            | Not applicable              |
| Manufacturing energy and waste | Allocated by mass or volume |

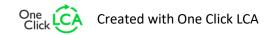
#### **AVERAGES AND VARIABILITY**

| Type of average                   | No averaging   |
|-----------------------------------|----------------|
| Averaging method                  | Not applicable |
| Variation in GWP-fossil for A1-A3 | -              |

This EPD is product and factory specific and does not contain average calculations.

#### LCA SOFTWARE AND BIBLIOGRAPHY

This EPD has been created using One Click LCA EPD Generator. The LCA and EPD have been prepared according to the reference standards and ISO 14040/14044. Ecoinvent and One Click LCA databases were used as sources of environmental data.







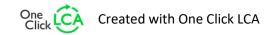
# **ENVIRONMENTAL IMPACT DATA**

## CORE ENVIRONMENTAL IMPACT INDICATORS – EN 15804+A2, PEF

| Impact category                     | Unit       | A1      | A2      | A3       | A1-A3    | A4      | A5      | B1  | B2  | В3  | B4  | B5  | В6  | В7  | <b>C1</b> | C2      | С3       | C4  | D        |
|-------------------------------------|------------|---------|---------|----------|----------|---------|---------|-----|-----|-----|-----|-----|-----|-----|-----------|---------|----------|-----|----------|
| GWP – total <sup>1)</sup>           | kg CO₂e    | 3,7E0   | 2,91E-1 | -4,59E-2 | 3,94E0   | 6,94E-1 | 6,54E-1 | MND | 0E0       | 5,93E-2 | 5,32E0   | 0E0 | -2,13E0  |
| GWP – fossil                        | kg CO₂e    | 3,58E0  | 2,91E-1 | 2,61E-1  | 4,13E0   | 6,93E-1 | 2,88E-1 | MND | 0E0       | 5,92E-2 | 5,32E0   | 0E0 | -2,45E0  |
| GWP – biogenic                      | kg CO₂e    | 1,2E-1  | 1,53E-4 | -3,09E-1 | -1,89E-1 | 3,52E-4 | 3,66E-1 | MND | 0E0       | 2,93E-5 | -5,73E-3 | 0E0 | 3,23E-1  |
| GWP – LULUC                         | kg CO₂e    | 9,89E-4 | 1,06E-4 | 2,03E-3  | 3,12E-3  | 2,53E-4 | 5,11E-5 | MND | 0E0       | 2,57E-5 | 8,72E-4  | 0E0 | -8,5E-6  |
| Ozone depletion pot.                | kg CFC-11e | 1,63E-6 | 6,62E-8 | 2,82E-8  | 1,72E-6  | 1,57E-7 | 5,67E-8 | MND | 0E0       | 1,31E-8 | 1,21E-7  | 0E0 | -5,2E-7  |
| Acidification potential             | mol H⁺e    | 2,02E-2 | 1,91E-3 | 1,06E-3  | 2,31E-2  | 3,45E-3 | 8,88E-4 | MND | 0E0       | 2,37E-4 | 5,46E-3  | 0E0 | -1,09E-2 |
| EP-freshwater <sup>2)</sup>         | kg Pe      | 5,61E-5 | 2,33E-6 | 6,78E-5  | 1,26E-4  | 5,71E-6 | 2,17E-6 | MND | 0E0       | 5,71E-7 | 2,54E-5  | 0E0 | -3,94E-5 |
| EP-marine                           | kg Ne      | 3,39E-3 | 5,2E-4  | 1,5E-3   | 5,42E-3  | 9,88E-4 | 2,26E-4 | MND | 0E0       | 6,79E-5 | 1,48E-3  | 0E0 | -1,6E-3  |
| EP-terrestrial                      | mol Ne     | 3,44E-2 | 5,76E-3 | 2,88E-3  | 4,31E-2  | 1,09E-2 | 2,36E-3 | MND | 0E0       | 7,52E-4 | 1,6E-2   | 0E0 | -1,78E-2 |
| POCP ("smog") <sup>3)</sup>         | kg NMVOCe  | 1,37E-2 | 1,69E-3 | 8,94E-4  | 1,62E-2  | 3,25E-3 | 8,18E-4 | MND | 0E0       | 2,31E-4 | 4,94E-3  | 0E0 | -6,7E-3  |
| ADP-minerals & metals <sup>4)</sup> | kg Sbe     | 2,04E-4 | 6,26E-6 | 3,22E-6  | 2,14E-4  | 1,83E-5 | 1,83E-6 | MND | 0E0       | 2,12E-6 | 1,96E-5  | 0E0 | -1,48E-4 |
| ADP-fossil resources                | MJ         | 1,44E2  | 4,38E0  | 4,12E0   | 1,52E2   | 1,04E1  | 4,01E0  | MND | 0E0       | 8,81E-1 | 1,48E1   | 0E0 | -4,42E1  |
| Water use <sup>5)</sup>             | m³e depr.  | 3,71E0  | 1,47E-2 | -1,14E0  | 2,59E0   | 3,32E-2 | 2,34E-2 | MND | 0E0       | 3,13E-3 | 3,7E-1   | 0E0 | -4,3E-1  |

## ADDITIONAL (OPTIONAL) ENVIRONMENTAL IMPACT INDICATORS – EN 15804+A2, PEF

| Impact category                  | Unit      | A1      | A2       | А3       | A1-A3   | A4       | A5       | B1  | B2  | В3  | B4  | B5  | B6  | B7  | C1  | C2       | C3      | C4  | D         |
|----------------------------------|-----------|---------|----------|----------|---------|----------|----------|-----|-----|-----|-----|-----|-----|-----|-----|----------|---------|-----|-----------|
| Particulate matter               | Incidence | 1,59E-7 | 2,15E-8  | 1,56E-8  | 1,96E-7 | 4,74E-8  | 1,05E-8  | MND | 0E0 | 3,61E-9  | 7,9E-8  | 0E0 | -1,12E-7  |
| Ionizing radiation <sup>6)</sup> | kBq U235e | 4,54E-1 | 1,91E-2  | 7,26E-3  | 4,81E-1 | 4,54E-2  | 1,58E-2  | MND | 0E0 | 3,85E-3  | 4,45E-2 | 0E0 | -7,95E-2  |
| Ecotoxicity (freshwater)         | CTUe      | 7,45E1  | 3,33E0   | 2,85E1   | 1,06E2  | 7,99E0   | 2,63E0   | MND | 0E0 | 7,18E-1  | 1,62E1  | 0E0 | -4,59E1   |
| Human toxicity, cancer           | CTUh      | 1,11E-9 | 1,01E-10 | 4,32E-10 | 1,65E-9 | 2,39E-10 | 1,05E-10 | MND | 0E0 | 2,3E-11  | 1,61E-9 | 0E0 | -4,34E-10 |
| Human tox. non-cancer            | CTUh      | 3,78E-8 | 3,76E-9  | 8,78E-9  | 5,03E-8 | 8,98E-9  | 2,89E-9  | MND | 0E0 | 7,83E-10 | 2,49E-8 | 0E0 | -1,21E-8  |
| SQP <sup>7)</sup>                | -         | 3,01E0  | 4,54E0   | 6,34E-1  | 8,18E0  | 8,44E0   | 3,29E-1  | MND | 0E0 | 6,05E-1  | 9,08E0  | 0E0 | -7,45E0   |







### **USE OF NATURAL RESOURCES**

| Impact category                    | Unit | A1      | A2      | A3       | A1-A3   | A4      | A5       | B1  | B2  | В3  | B4  | B5  | В6  | B7  | C1  | C2      | С3       | C4  | D        |
|------------------------------------|------|---------|---------|----------|---------|---------|----------|-----|-----|-----|-----|-----|-----|-----|-----|---------|----------|-----|----------|
| Renew. PER as energy <sup>8)</sup> | MJ   | 1,33E0  | 5,62E-2 | 2,15E0   | 3,53E0  | 1,45E-1 | 4,96E-2  | MND | 0E0 | 1,5E-2  | 7,27E-1  | 0E0 | -1,46E0  |
| Renew. PER as material             | MJ   | 1,66E-1 | 0E0     | 3,28E0   | 3,45E0  | 0E0     | -3,29E0  | MND | 0E0 | 0E0     | -1,64E-1 | 0E0 | -3,26E-1 |
| Total use of renew. PER            | MJ   | 1,49E0  | 5,62E-2 | 5,43E0   | 6,98E0  | 1,45E-1 | -3,24E0  | MND | 0E0 | 1,5E-2  | 5,63E-1  | 0E0 | -1,79E0  |
| Non-re. PER as energy              | MJ   | 1,25E2  | 4,38E0  | 3,76E0   | 1,33E2  | 1,04E1  | 3,91E0   | MND | 0E0 | 8,81E-1 | 1,48E1   | 0E0 | -4,38E1  |
| Non-re. PER as material            | MJ   | 1,87E1  | 0E0     | -3,13E-1 | 1,84E1  | 0E0     | -3,61E-1 | MND | 0E0 | 0E0     | -1,81E1  | 0E0 | -3,36E-1 |
| Total use of non-re. PER           | MJ   | 1,44E2  | 4,38E0  | 3,44E0   | 1,52E2  | 1,04E1  | 3,55E0   | MND | 0E0 | 8,81E-1 | -3,24E0  | 0E0 | -4,42E1  |
| Secondary materials                | kg   | 2,4E-2  | 0E0     | 3,07E-4  | 2,43E-2 | 0E0     | 1,21E-4  | MND | 0E0 | 0E0     | 0E0      | 0E0 | 3,82E-2  |
| Renew. secondary fuels             | MJ   | 1,31E-3 | 0E0     | 0E0      | 1,31E-3 | 0E0     | 6,56E-6  | MND | 0E0 | 0E0     | 0E0      | 0E0 | 0E0      |
| Non-ren. secondary fuels           | MJ   | 4,71E-3 | 0E0     | 0E0      | 4,71E-3 | 0E0     | 2,36E-5  | MND | 0E0 | 0E0     | 0E0      | 0E0 | 0E0      |
| Use of net fresh water             | m³   | 2,17E-2 | 7,88E-4 | 1,67E-3  | 2,42E-2 | 1,76E-3 | 4,96E-4  | MND | 0E0 | 1,53E-4 | 6,74E-3  | 0E0 | -1,88E-2 |

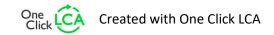
<sup>8)</sup> PER = Primary energy resources.

### **END OF LIFE – WASTE**

| Impact category     | Unit | A1      | A2      | A3      | A1-A3   | A4      | A5      | B1  | B2  | В3  | B4  | B5  | В6  | B7  | C1  | C2      | С3  | C4  | D        |
|---------------------|------|---------|---------|---------|---------|---------|---------|-----|-----|-----|-----|-----|-----|-----|-----|---------|-----|-----|----------|
| Hazardous waste     | kg   | 3,69E-1 | 4,48E-3 | 1,28E-2 | 3,86E-1 | 1,06E-2 | 6,82E-3 | MND | 0E0 | 1,04E-3 | 0E0 | 0E0 | -5,92E-2 |
| Non-hazardous waste | kg   | 1,92E0  | 3,53E-1 | 3,15E-1 | 2,59E0  | 7,1E-1  | 1,04E-1 | MND | 0E0 | 5,75E-2 | 0E0 | 0E0 | -1,38E0  |
| Radioactive waste   | kg   | 7,28E-4 | 3E-5    | 7,74E-6 | 7,66E-4 | 7,13E-5 | 2,52E-5 | MND | 0E0 | 5,97E-6 | 0E0 | 0E0 | -1,21E-4 |

## **END OF LIFE – OUTPUT FLOWS**

| Impact category          | Unit | A1      | A2  | А3      | A1-A3   | A4  | A5      | B1  | B2  | В3  | B4  | B5  | В6  | B7  | C1  | C2  | С3     | C4  | D   |
|--------------------------|------|---------|-----|---------|---------|-----|---------|-----|-----|-----|-----|-----|-----|-----|-----|-----|--------|-----|-----|
| Components for re-use    | kg   | 0E0     | 0E0 | 0E0     | 0E0     | 0E0 | 0E0     | MND | 0E0 | 0E0 | 0E0    | 0E0 | 0E0 |
| Materials for recycling  | kg   | 1,2E-2  | 0E0 | 1,55E-1 | 1,67E-1 | 0E0 | 6,96E-2 | MND | 0E0 | 0E0 | 3,85E0 | 0E0 | 0E0 |
| Materials for energy rec | kg   | 1,81E-4 | 0E0 | 2,66E-2 | 2,68E-2 | 0E0 | 1,61E-1 | MND | 0E0 | 0E0 | 1,65E0 | 0E0 | 0E0 |
| Exported energy          | MJ   | 9,41E0  | 0E0 | 0E0     | 9,41E0  | 0E0 | 4,71E-2 | MND | 0E0 | 0E0 | 1,88E1 | 0E0 | 0E0 |

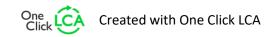






## ENVIRONMENTAL IMPACTS – EN 15804+A1, CML / ISO 21930

| Impact category      | Unit       | A1      | A2      | A3      | A1-A3   | A4      | A5      | B1  | B2  | В3  | B4  | B5  | В6  | B7  | C1  | C2      | C3      | C4  | D        |
|----------------------|------------|---------|---------|---------|---------|---------|---------|-----|-----|-----|-----|-----|-----|-----|-----|---------|---------|-----|----------|
| Global Warming Pot.  | kg CO₂e    | 3,47E0  | 2,89E-1 | 2,57E-1 | 4,01E0  | 6,87E-1 | 2,94E-1 | MND | 0E0 | 5,87E-2 | 5,29E0  | 0E0 | -2,35E0  |
| Ozone depletion Pot. | kg CFC-11e | 1,3E-6  | 5,26E-8 | 2,33E-8 | 1,37E-6 | 1,25E-7 | 4,51E-8 | MND | 0E0 | 1,04E-8 | 1,09E-7 | 0E0 | -4E-7    |
| Acidification        | kg SO₂e    | 1,66E-2 | 1,2E-3  | 8,09E-4 | 1,86E-2 | 1,91E-3 | 6,89E-4 | MND | 0E0 | 1,22E-4 | 3,66E-3 | 0E0 | -9,34E-3 |
| Eutrophication       | kg PO₄³e   | 2,99E-3 | 1,83E-4 | 1,07E-3 | 4,25E-3 | 3,39E-4 | 1,93E-4 | MND | 0E0 | 2,68E-5 | 3,35E-3 | 0E0 | -1,64E-3 |
| POCP ("smog")        | kg C₂H₄e   | 9,28E-4 | 5,18E-5 | 6,14E-5 | 1,04E-3 | 1,03E-4 | 7,05E-5 | MND | 0E0 | 7,98E-6 | 2,77E-4 | 0E0 | -4,59E-4 |
| ADP-elements         | kg Sbe     | 2,04E-4 | 6,26E-6 | 3,22E-6 | 2,14E-4 | 1,83E-5 | 1,83E-6 | MND | 0E0 | 2,12E-6 | 1,96E-5 | 0E0 | -1,48E-4 |
| ADP-fossil           | MJ         | 1,44E2  | 4,38E0  | 4,12E0  | 1,52E2  | 1,04E1  | 4,01E0  | MND | 0E0 | 8,81E-1 | 1,48E1  | 0E0 | -4,42E1  |







## **VERIFICATION STATEMENT**

#### **VERIFICATION PROCESS FOR THIS EPD**

This EPD has been verified in accordance with ISO 14025 by an independent, third-party verifier by reviewing results, documents and compliancy with reference standard, ISO 14025 and ISO 14040/14044, following the process and checklists of the program operator for:

- This Environmental Product Declaration
- The Life-Cycle Assessment used in this EPD
- The digital background data for this EPD

Why does verification transparency matter? Read more online. This EPD has been generated by One Click LCA EPD generator, which has been verified and approved by the EPD Hub.

#### THIRD-PARTY VERIFICATION STATEMENT

I hereby confirm that, following detailed examination, I have not established any relevant deviations by the studied Environmental Product Declaration (EPD), its LCA and project report, in terms of the data collected and used in the LCA calculations, the way the LCA-based calculations have been carried out, the presentation of environmental data in the EPD, and other additional environmental information, as present with respect to the procedural and methodological requirements in ISO 14025:2010 and reference standard.

I confirm that the company-specific data has been examined as regards plausibility and consistency; the declaration owner is responsible for its factual integrity and legal compliance.

I confirm that I have sufficient knowledge and experience of construction products, this specific product category, the construction industry, relevant standards, and the geographical area of the EPD to carry out this verification.

I confirm my independence in my role as verifier; I have not been involved in the execution of the LCA or in the development of the declaration and have no conflicts of interest regarding this verification.

HaiHa Nguyen, as an authorized verifier acting for EPD Hub Limited 18.08.2023



